

Phone FAX Email Web

888-691-4171 516-682-3510

Websupport5@harman.com

www.jbl.com

250 Crossways Park Drive, Woodbury, NY 11797 516.496.3400

H A Harman International Company

JBL SYNTHESIS S4S/S4SBB In-Wall Subwoofer

NOVEMBER 29, 2006 Page 1 of 2

Specs

Frequency Response	20Hz – 150Hz (THX®/LFE mode)(–6dB)
Maximum Recommended Amplifier Power	500 Watts per channel
Impedance	4 Ohms nominal
Sensitivity	88dB (2.83V/1m), both woofers driven
Woofer	Dual 10" polymer-coated aluminum cones w/rubber surrounds
Cutout Dimensions (H x W)	15" x 24.55" (381mm x 624mm)
Mounting Depth	64" x 14" x 5.1" (1626mm x 356mm x 130mm) mounted in S4SBB enclosure, not including Styrofoam $^{\text{TM}}$ blocks.
Back Box	A complete S4S loudspeaker system includes the S4S in-wall subwoofer and the S4SBB back box, which must be purchased separately.
Weight per Speaker	24 lb (10.9kg)

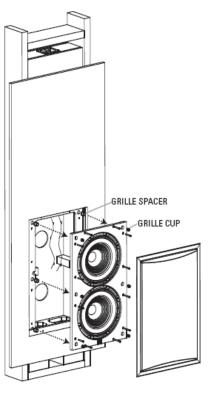
Details

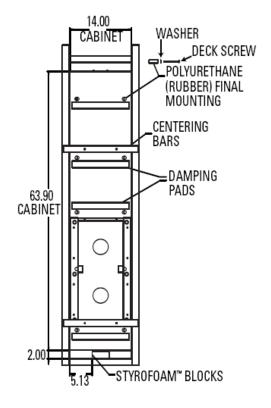
A single S4S subwoofer system meets THX® Select requirements for a 3000-cubic-foot room. However, to meet THX Ultra2™ requirements for a 3000-cubic-foot room, two or more S4S subwoofer systems are required, using a total of four woofers. For every additional 3000 cubic feet of room volume, it is recommended that one additional S4S system be added.

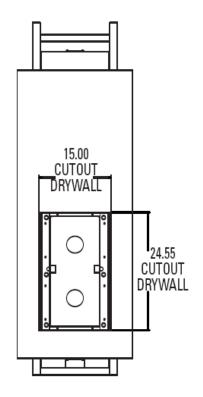


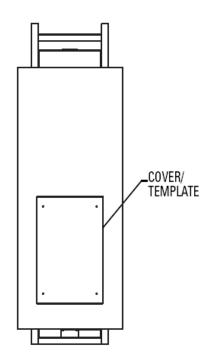


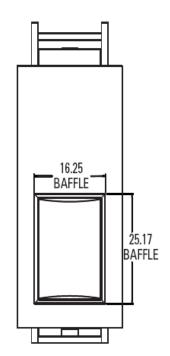












S4S Quick Specs Page 2